Waterproof Smart Watch with Heart Rate GT16

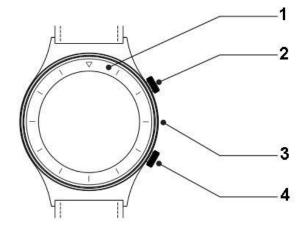


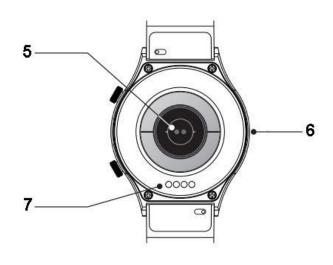
Specifications:

- Display size: 1.28" TFT
- Display resolution: 240 x 240
- Screen type: OGS Capacitive Full Touch Screen
- Connectivity: Bluetooth 4.2 and 3.0
- Battery capacity: 200mAh
- Waterproof rating: IP68
- System compatibility: Android 5.1+, iOS 9.0+
- Main chip: MT2502C
- Working time: 2 days
- Standby time: 5 days
- Strap material: leather, silicone
- Case material: zinc alloy
- Body size: 20 x 45 x 10,8mm
- Strap size: 260mm

Product overview

- 1. Touchscreen
- 2. Power button
- 3. Microphone
- 4. Function button
- 5. Heart rate sensor
- 6. Speaker
- 7. Charging connector





App Download

1. Scan the following QR code or the QR code of the watch to install Fundo App ,or download Fundo from App Store, or Google Play to install it.

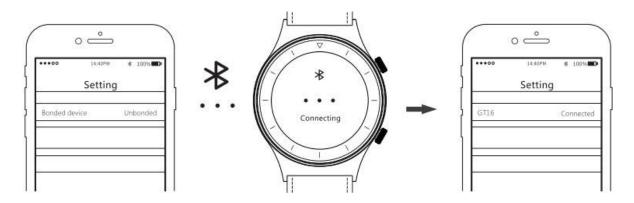




Pairing

- 1. Turn on the Bluetooth of the phone and watch
- 2. Open the Fundo app, then click More>Add a device> then select GT16

3. Connect the Bluetooth calling function: open on your phone Settings>Bluetooth, select GT16



Functions

- 1. Power on long press the power button
- 2. Power off long press the power button
- 3. Reset enter the function menu and select Settings>Reset

Touchscreen operation

- 1. Long press switch the dial interface
- 2. Slide down open the shortcut menu
- 3. Slide right back / on the dial interface to enter sport mode
- 4. Slide left enter the function menu
- 5. Click choose & confirm

Charging

This smartwatch charges using the magnetic pin charger. You can use the 5V phone charger or the USB port on a computer to charge the smartwatch. Connect the magnetic end of the charger with the watch and charge the watch. Usually, it takes 2 hours to fully charge it.

